# Envision BY THE NUMBERS

Q2-2024



## Purpose

**To equip Envision Sustainability Professionals (ENV SPs)** and other champions for sustainable infrastructure with Envision stats and graphs, which may be used to support presentations on Envision, business cases, etc.

This PowerPoint presentation shall be updated quarterly each year in January, April, July, and October.

Please credit ISI.

Questions? Please direct them to info@sustainableinfrastructure.org



#### What's Inside

- 1. Founders & Global Partners
- **2. Envision By the Numbers:**Project Verification & Awards
- **3. Envision By the Numbers:** Education & Credentialing
- **4. Envision By the Numbers:** Members & Suppliers





## Founders & Global Partners



## Institute for Sustainable Infrastructure (ISI)

Education and research nonprofit (501c3) based in Washington, D.C.

Founded in 2010 by ACEC, APWA, and ASCE







Collaborated with the then **Zofnass Program for Sustainable Infrastructure at the Harvard Graduate School of Design** to develop a sustainability rating system for infrastructure. The first version of the **Envision Sustainable Infrastructure Framework** was introduced in 2012.



The now **Zofnass Research Program** moved from Harvard to ISI in 2022 to support ongoing industry research, development, and application.





#### ISI Global Partners

#### Canada

Canadian Society for Civil Engineering (CSCE)

Chile

Chile Green Building Council (GGC)

Colombia

Consejo Colombiano de Construcción Sostenible

(CCCS) (CCCS)

**East Africa** 

Miundo Misingi Hub

Guatemala

Guatemala Green Building Council (GGGC)

#### Italy

Institute for Certification and Quality Branding

for Products and Services for Construction

(ICMQ)

**Mexico** 

Federación Mexicana de Colegios de

Ingenieros Civiles (FEMCIC)

Spain

Tecniberia and Colegio de Ingenieros de

Caminos, Canales y Puertos (CICCP)



# Envision By the Numbers PROJECT VERIFICATION & AWARDS



**Envision Projects** 

TOTAL = 37

Cumulative Value = CAD \$25.3 billion

As of June 30, 2024

Registered, under review & complete







**By Sector** 

**Envision Projects** 

TOTAL = 37

Cumulative Value = CAD \$25.3 billion

As of June 30, 2024



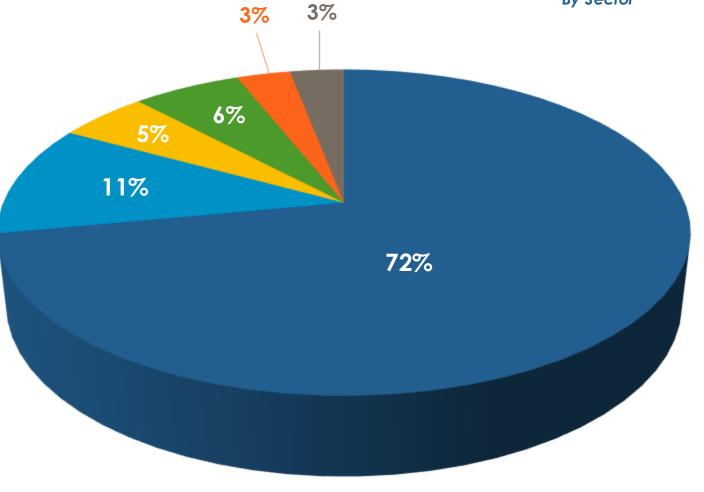
Water

Energy



Other

Waste

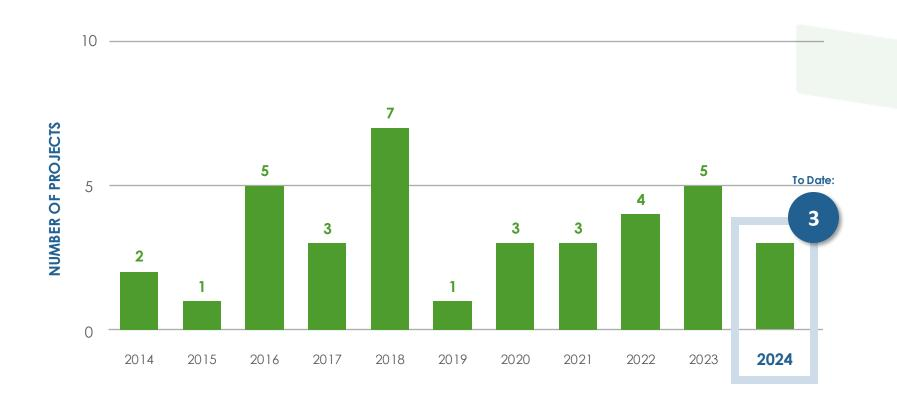


Registered, under review & complete



By Year

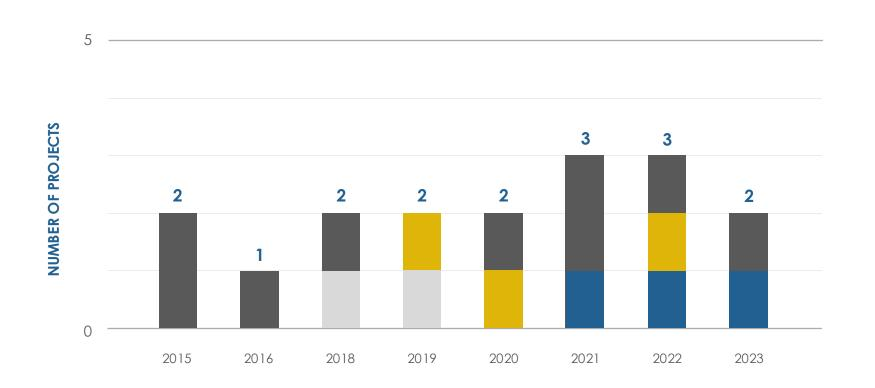
## Envision Project Registrations



**TOTAL = 37**As of June 30, 2024



## Envision Verifications Completed

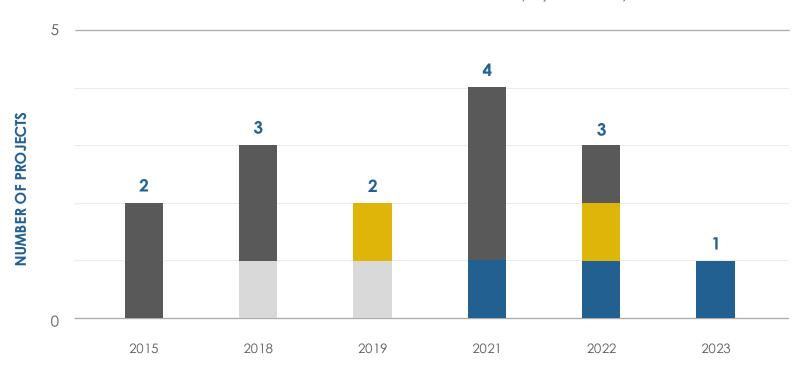






### **Envision Awards Announced**

Per ISI policy, unless otherwise arranged, projects are announced within 90 days of project team award acceptance. For more information, reference the online project directory and downloadable list of Envision Verified Projects.







#### INTERNATIONAL

By Location

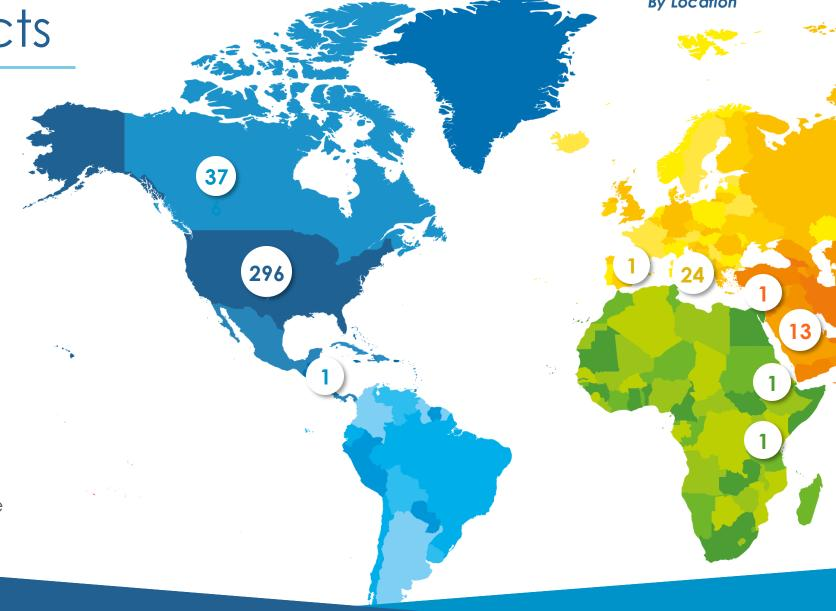
**Envision Projects** 

**TOTAL = 375** 

Cumulative Value = **USD \$269 billion** 

As of June 30, 2024

Registered, under review & complete





By Sector

**Envision Projects** 

**TOTAL = 375** 

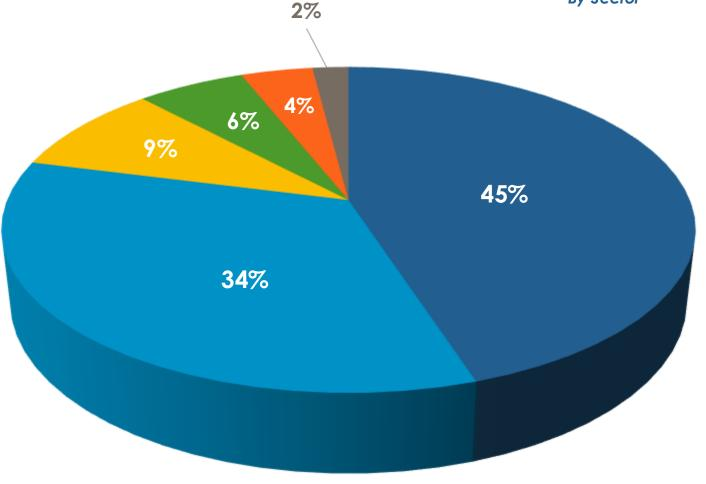
Cumulative Value = USD \$269 billion

As of June 30, 2024





Energy Waste

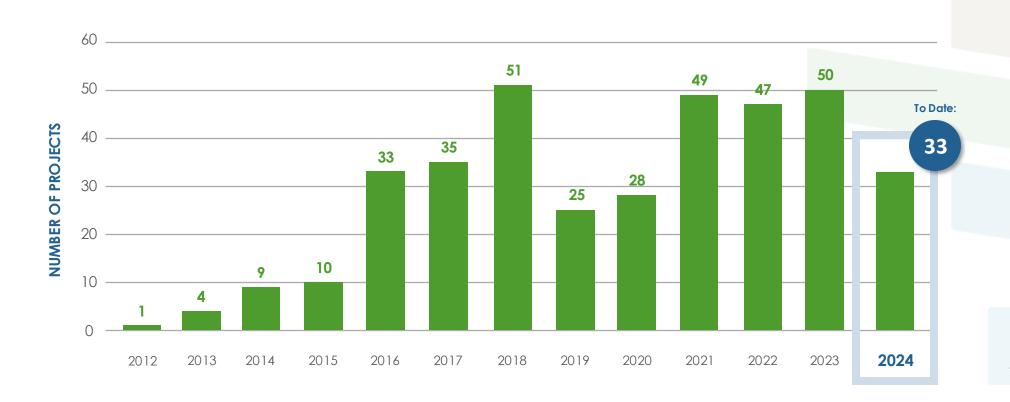


Registered, under review & complete



By Year

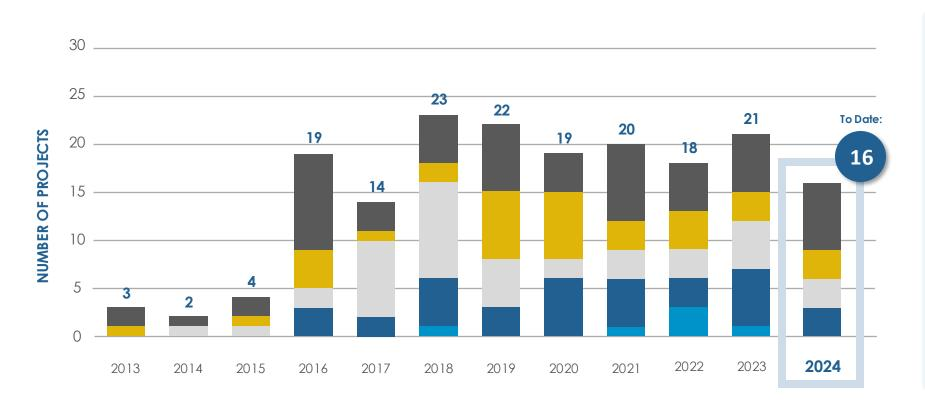
## Envision Project Registrations



**TOTAL = 375**As of June 30, 2024



## Envision Verifications Completed

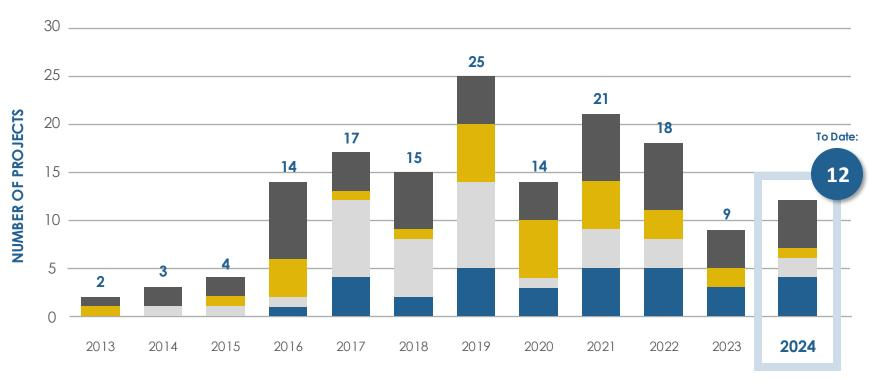






#### **Envision Awards Announced**

Per ISI policy, unless otherwise arranged, projects are announced within 90 days of project team award acceptance. For more information, reference the online project directory and downloadable list of Envision Verified Projects.







**UNITED STATES** 

By Location

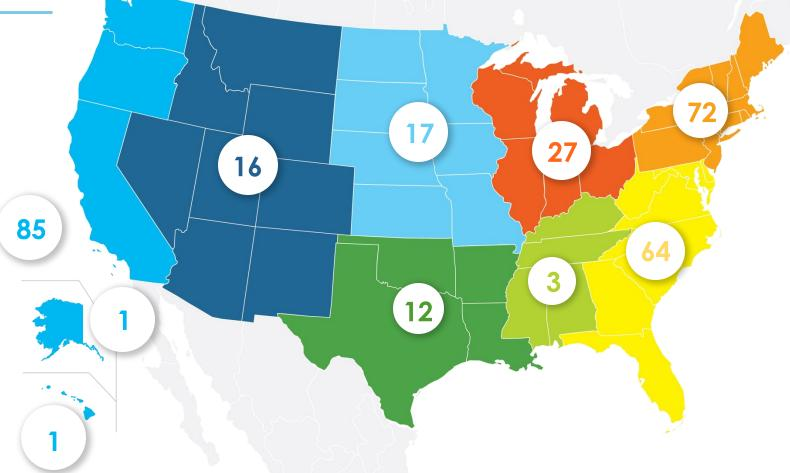
**Envision Projects** 

**TOTAL = 296** 

Cumulative Value = **USD \$177 billion** 

As of June 30, 2024

Registered, under review & complete





By Sector

**Envision Projects** 



Cumulative Value = USD \$177 billion

As of June 30, 2024



Water

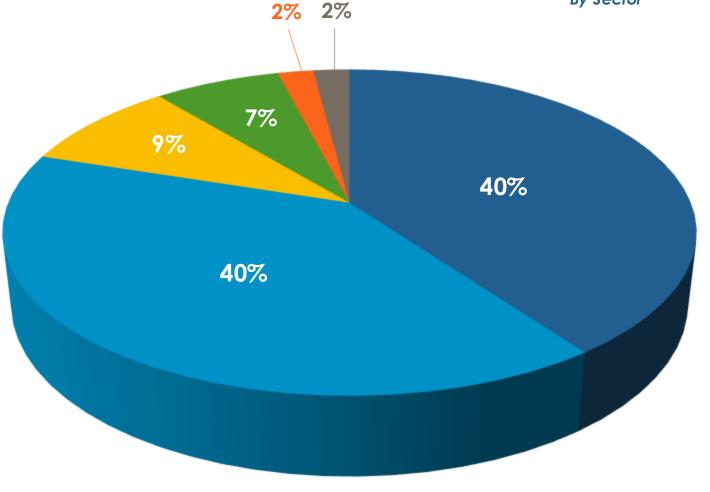
Energy





Other

Waste

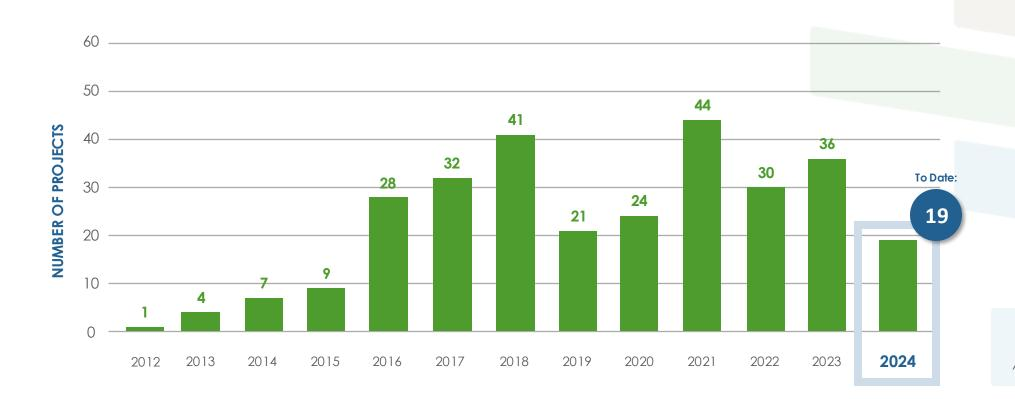


Registered, under review & complete



By Year

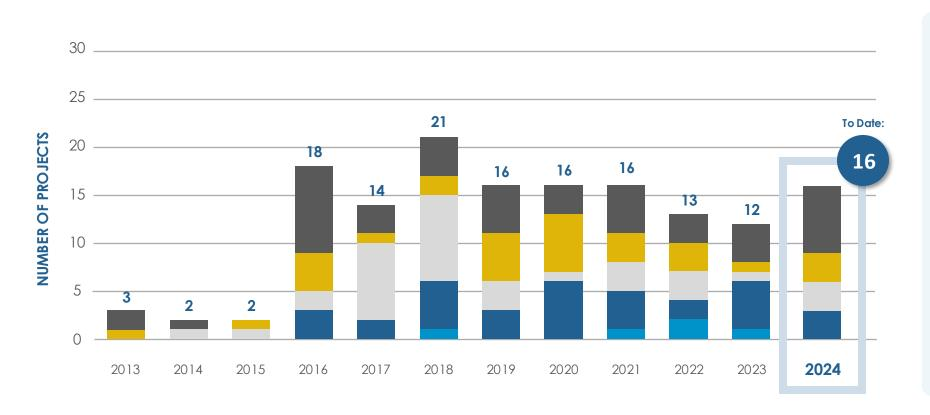
## Envision Project Registrations



**TOTAL = 296**As of June 30, 2024



## Envision Verifications Completed

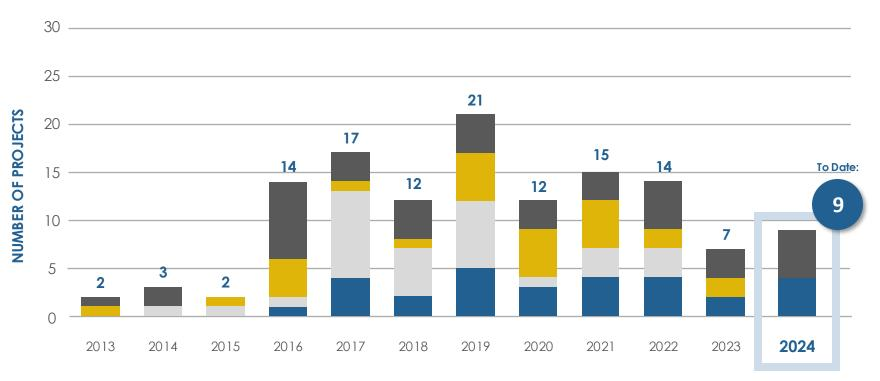






#### **Envision Awards Announced**

Per ISI policy, unless otherwise arranged, projects are announced within 90 days of project team award acceptance. For more information, reference the online project directory and downloadable list of Envision Verified Projects.







## Envision Awards 2024 Q2

- IND Runway 5L-23R & Taxiway B Rehabilitation Project (Indianapolis, IN)
- Lower Manhattan Coastal Resiliency – Battery (New York, NY)
- Cattolica San Giovanni Gabicce Station (Italy)
- Pesaro Railway Station (Italy)

- Philadelphia International Airport Taxiway J Rehabilitation (Philadelphia, PA)
- RapidRide H Line (King County, WA)
- Federal Way Link Extension (Seattle, WA)
- Santa Monica Sustainable Water Infrastructure Project (Santa Monica, CA)











#### **Pesaro Railway Station**

Italy

Envision Silver 2024











# Envision By the Numbers EDUCATION & CREDENTIALING



## Current ENV SPs

#### **COUNTRIES WITH 10+ ENV SPS**

Country	ENV SPs
United States	7367
Canada	884
Italy	599
China	258
Saudi Arabia	152
Spain	73
U.A.E.	44
India	43
Columbia	30
United Kingdom	26
Pakistan	19
Egypt	12



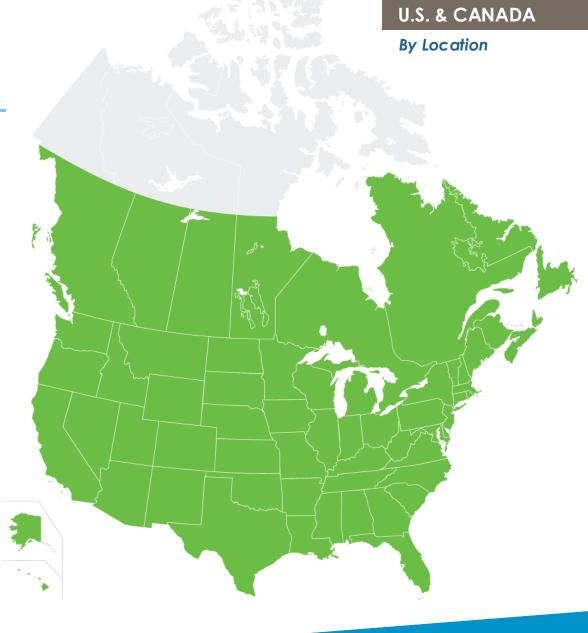


## Current ENV SPs

#### **JURISDICTIONS WITH 50+ ENV SPs**

State or Province	ENV SPs
California	904
New York	487
Texas	447
Florida	332
Virginia	204
New Jersey	190
Missouri	156
Washington	142
Pennsylvania	137
Massachusetts	135
Colorado	123

State or Province	ENV SPs
Ontario	114
British Columbia	102
Wisconsin	92
Quebec	86
Illinois	72
Maryland	67
North Carolina	64
Kansas	64
Arizona	62
Ohio	54
Alberta	51

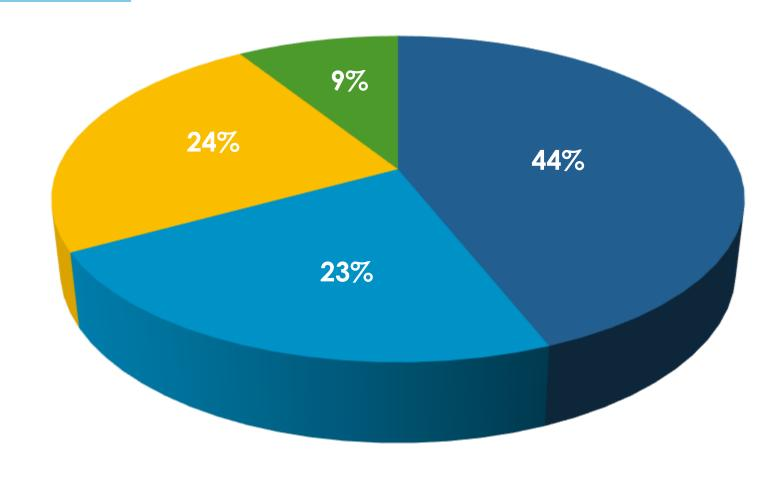




## Current ENV SPs

**TOTAL = 9,684**As of September 27, 2024

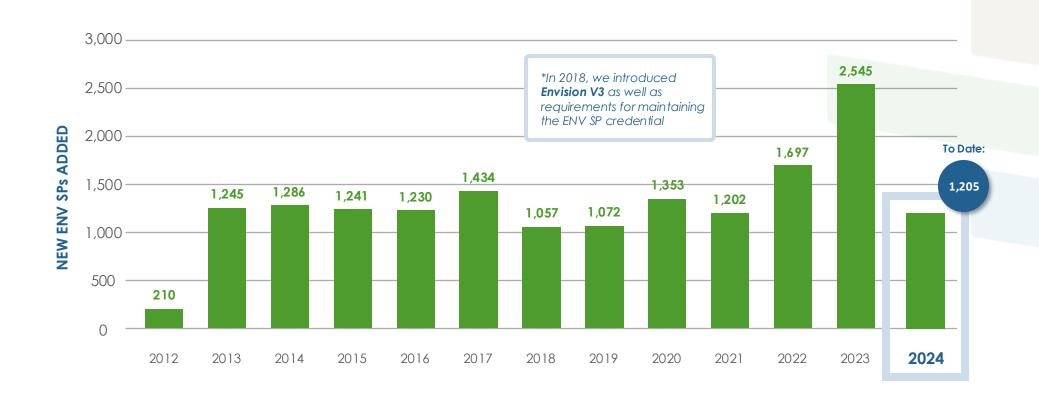
- Companies & Associations
- Individuals
- Public Agencies
- Academic Institutions





By Year

### New ENV SP Growth





#### Recent Webinars & Live Events



May 1, 2024

WEBINAR: Leveraging the Envision Framework for Sustainable Development (Dr. David Abraham)



# Envision By the Numbers MEMBERS & SUPPLIERS



By Location

## Current Organizational Members

#### **COUNTRIES WITH 3+ MEMBERS**

Country	Totals
United States	580
Canada	74
India	8
Egypt	6
Saudi Arabia	5
United Kingdom	4
Kenya	3
Pakistan	3





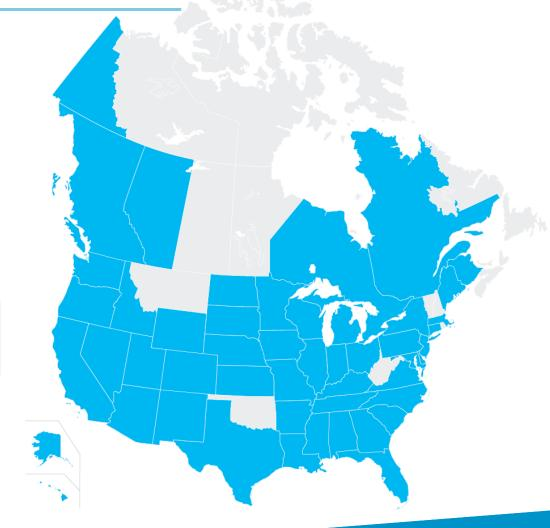
By Location

## Current Organizational Members

#### **TOP TEN JURISDICTIONS**

State or Province	Totals
California	89
Florida	57
Texas	45
New York	39
Virginia	32
Ontario	24
Massachusetts	22
Washington	21
Colorado	21
Quebec	18

**TOTAL = 654**As of June 30, 2024





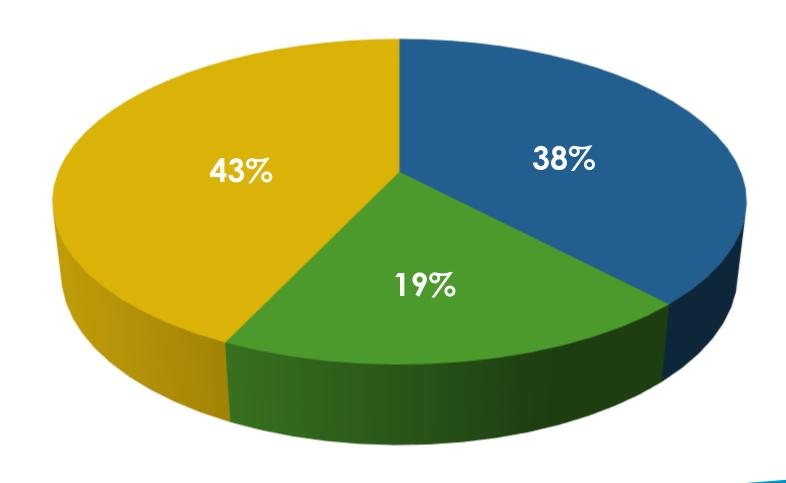
By Type

## Current Organizational Members



As of June 30, 2024

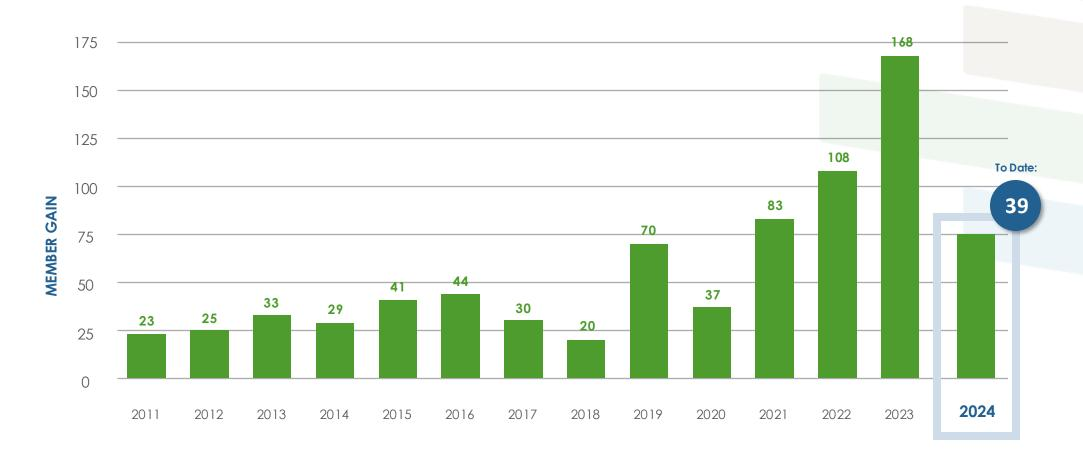
- Companies & Associations
- Public Agencies
- Academic Institutions





By Year

## New Organizational Member Growth





### Visit our website for a complete list of members

## New Organizational Members

#### **PUBLIC AGENCIES**

#### **United States:**

John Wayne Airport, Orange County (CA)

City of Lakewood (CO)

City of Clearwater (FL)

City of Coral Springs (FL)

City of Safety Harbor (FL)

Florida Department of Health (FL)

Orange County Department of Public Works (FL)

Orange County Office of Sustainability (FL)

Orange County Utilities Department (FL)

Papio-Missouri River Natural Resources District (NE)

City of Las Cruces (NM)

Multnomah County (OR)

Allegheny County Airport Authority (PA)

Beaufort County (SC)

City of San Antonio Office of Sustainability (TX)

Tarrant Regional Water District (TX)

Washington State Dept. of Transportation (WA)

#### Canada:

Ottawa Airport Authority (Ontario)

#### **COMPANIES & ASSOCIATIONS**

#### United States:

Airports Council International – North America

California Association of Sanitation Agencies (CA)

Summit Environmental Contractors (CA)

Viridis Consulting, LLC (CA)

CPH Consulting (FL)

Ragnar Benson/William Charles (IL)

Blue Heron Environmental Services (MD)

A.D. Marble & Co., Inc. (PA)

Cascade Environmental (WA)

#### Canada

AstraConcepts (Ontario)

#### Other International:

Altensis (Turkey)

Casostenible SAS (Colombia)

Circular Lab (Colombia)

Energy Management Services – Emirates LLC (UAE)

#### **ACADEMIC INSTITUTIONS**

#### **United States:**

University of Wisconsin–Madison (WI)

#### Canada:

Memorial University (Newfoundland and Labrador)

University of Regina (Saskatchewan)

#### International:

Kabul Polytechnic University (Afghanistan)

Università Cattolica del Sacro Cuore (Italy)

University of Antwerp (Netherlands)

Damman Community College, King Fahd University of Petroleum and Minerals (Saudi Arabia)



## Thank You!

info@sustainableinfrastructure.org

sustainableinfrastructure.org

Visit sustainableinfrastructure.org/next-steps or scan the QR code for ways to engage with us

- → Learn about membership benefits
- → Explore ENV SP training & exam
- → Find Envision verification guidance

- → Sign up for our monthly newsletter
- → And more!



